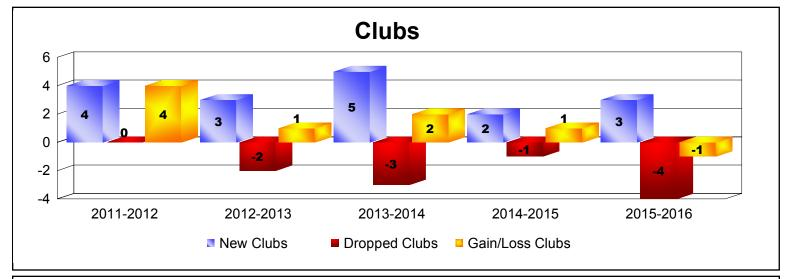
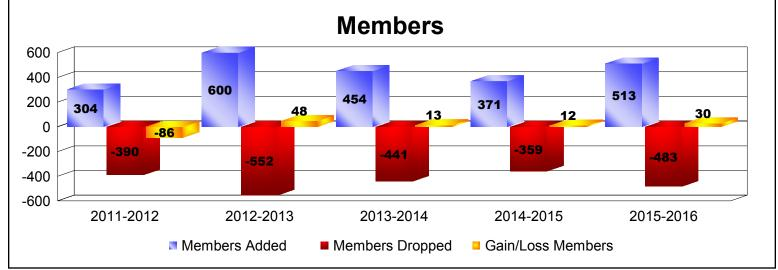
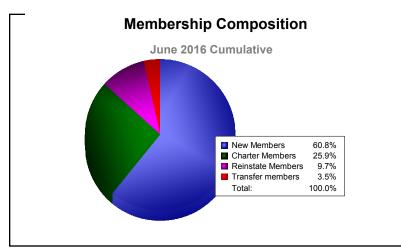
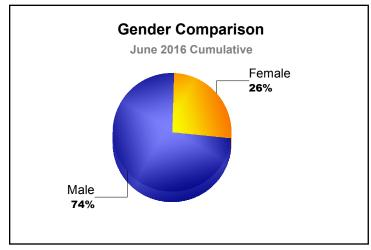
District 324B5 As of June 2016 Cumulative

Year	New Clubs	Dropped Clubs	Gain/ Loss Clubs	New Members	Charter Members	Reinstate Members	Transfer Members	Total Member Added	Total Members Dropped	Gain/ Loss Members
2011-2012	4	0	4	174	104	24	2	304	-390	-86
2012-2013	3	-2	1	311	66	220	3	600	-552	48
2013-2014	5	-3	2	230	155	65	4	454	-441	13
2014-2015	2	-1	1	267	71	21	12	371	-359	12
2015-2016	3	-4	-1	312	133	50	18	513	-483	30
Average	3	-2	1	259	106	76	8	448	-445	3









MBR0065 Page 1 of 1 9/15/2016 10:44:18AM